

466 Series 1206 Fast-Acting Fuse









Agency Approvals

| AGENCY | AGENCY FILE NUMBER | AMPERE RANGE | | |
|------------|--------------------|--------------|--|--|
| 717 | E10480 | 0.125A - 5A | | |
| (| 29862 | 0.125A - 5A | | |

Electrical Characteristics for Series

| % of Ampere Rating | Opening Time at 25°C |
|-----------------------|----------------------|
| 100% | 4 hours, Minimum |
| 200% | 5 sec., Maximum |
| 300% | 0.2 sec., Maximum |

Additional Information







Resources



Samples

Description

The 466 Series Fast-Acting Surface Mount Fuse (SMF) is a small (1206 size) thin-film device designed for secondary protection of circuits used in space constrained applications such as hand-held portable electronic devices.

This series is 100% lead-free and meets the requirements of the RoHS directive. New Halogen-Free 466 Series fuses are available to order using the "HF" suffix. See Part Numbering section for additional information.

Features

- Product is compatible with lead-free solders and higher temperature profiles
- Product is marked on top surface with code to allow amperage rating identification without testing
- Low profile for height sensitive applications
- Flat top surface for pickand-place operations

- Element-covering material is resistant to industry standard cleaning operations
- Lead-free, Halogen-free and RoHS compliant

Applications

Secondary protection for space constrained applications:

- Cell phones
- DVD players
- Battery packs
- · Hard disk drives
- Digital cameras

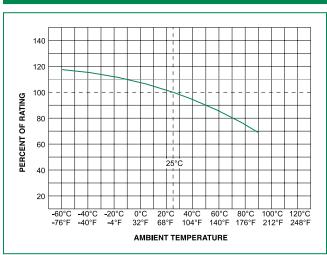
Electrical Specifications by Item

| Ampere Rating (A) | Amp Code | Max Voltage Rating (V) | Interrupting Rating | Nominal Cold Resistance (Ohms) | Nominal Melting I²t (A²sec) | Nom Voltage Drop (mV) | Nom Power Dissipation (W) | Agency A | Approvals (1) |
|-------------------------|-------------|------------------------------|------------------------|--------------------------------------|-----------------------------------|-----------------------------|---------------------------------|----------|------------------|
| 0.125 | .125 | 125 | | 3.925 | 0.00064 | 634.37 | 0.0793 | Х | Х |
| 0.200 | .200 | 125 | 50A @ 125VAC/ VDC | 1.100 | 0.00055 | 254.28 | 0.0509 | X | X |
| 0.250 | .250 | 125 | | 0.691 | 0.0022 | 207.01 | 0.0518 | Х | Х |
| 0.375 | .375 | 125 | | 0.351 | 0.0045 | 169.18 | 0.0634 | X | X |
| 0.500 | .500 | 63 | 50A @ 63VAC/VDC | 0.248 | 0.0060 | 158.47 | 0.0792 | Х | Х |
| 0.750 | .750 | 63 | | 0.106 | 0.0276 | 98.65 | 0.0740 | X | × |
| 1.00 | 001. | 63 | | 0.075 | 0.0423 | 79.97 | 0.0800 | X | X |
| 1.25 | 1.25 | 63 | | 0.057 | 0.0640 | 85.71 | 0.1071 | Х | X |
| 1.50 | 01.5 | 63 | | 0.046 | 0.1103 | 82.97 | 0.1244 | Х | Х |
| 1.75 | 1.75 | 63 | | 0.038 | 0.1835 | 80.73 | 0.1413 | X | × |
| 2.00 | 002. | 63 | | 0.030 | 0.2326 | 78.73 | 0.1575 | Х | Х |
| 2.50 | 02.5 | 32 | 50A @ 32VAC/VDC | 0.023 | 0.3516 | 76.99 | 0.1925 | Х | Х |
| 3.00 | 003. | 32 | | 0.019 | 0.5760 | 75.99 | 0.2280 | Х | Х |
| 4.00 | 004. | 32 | | 0.014 | 1.764 | 74.50 | 0.2980 | Х | Х |
| 5.00 | 005. | 32 | | 0.011 | 2.500 | 73.75 | 0.3688 | × | X |

¹ Measured at 10% of rated current 25°C

^{2.} Measured at rated voltage

Temperature Re-rating Curve



Note:

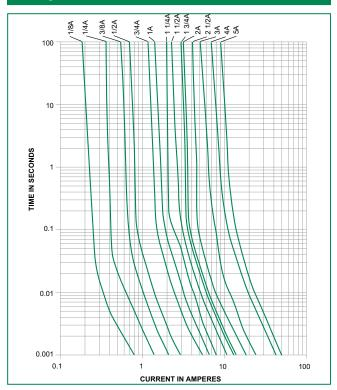
 Re-rating depicted in this curve is in addition to the standard re-rating of 25% for continuous operation.

Example:

For continuous operation at 70 degrees celsius, the fuse should be rerated as follows: $I=(0.75)(0.80)I_{RAT}=(0.60)I_{RAT}$

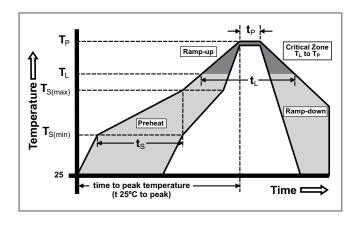
The temperature derating curve represents the nominal conditions. For questions about temperature derating curve, please consult Littelfuse technical support for assistance.

Average Time Current Curves



Soldering Parameters

| Reflow Co | ondition | Pb – free assembly | |
|---------------------------------------|--|-------------------------|--|
| | -Temperature Min (T _{s(min)}) | 150°C | |
| Pre Heat | -Temperature Max (T _{s(max)}) | 200°C | |
| | -Time (Min to Max) (t _s) | 60 – 180 seconds | |
| Average F (T _L) to pea | Ramp-up Rate (Liquidus Temp ak) | 5°C/second max. | |
| T _{S(max)} to T | L - Ramp-up Rate | 5°C/second max. | |
| Reflow | -Temperature (T _L) (Liquidus) | 217°C | |
| nellow | -Temperature (t _L) | 60 – 150 seconds | |
| PeakTemp | perature (T _P) | 260+ ^{0/-5} °C | |
| Time with | in 5°C of actual peak ure (t _p) | 20 – 40 seconds | |
| Ramp-dov | vn Rate | 5°C/second max. | |
| Time 25°C | to peakTemperature (T _P) | 8 minutes max. | |
| Do not exceed | | 260°C | |





Disclaimer Notice - Littelfuse products are not designed for, and shall not be used for, any purpose (including, without limitation, automotive, military, aerospace, medical, life-sustaining or nuclear facility applications, devices intended for surgical implant into the body, or any other application in which the failure or lack of desired operation of the product may result in personal injury, death, or property damage) other than those expressly set forth in applicable Littelfuse product documentation. Warranties granted by Littelfuse shall be deemed void for products used for any purpose not expressly set forth in applicable Littelfuse documentation. Littelfuse shall not be liable for any claims or damages arising out of products used in applications not expressly intended by Littelfuse as set forth in applicable Littelfuse documentation. The sale and use of Littelfuse products is subject to Littelfuse Terms and Conditions of Sale, unless otherwise agreed by Littelfuse. Information furnished is believed to be accurate and reliable. However, users should independently evaluate the suitability of and test each product selected for their own applications. Littelfuse products are not designed for, and may not be used in, all applications. Read complete Disclaimer Notice at www.littelfuse.com/disclaimer-electronics.

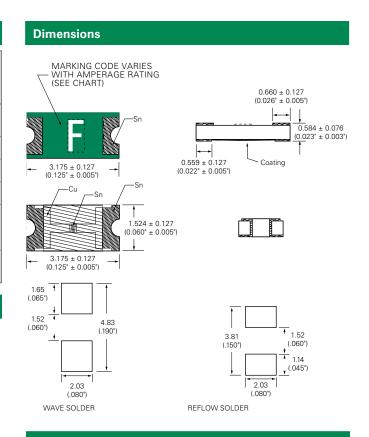


Product Characteristics

| Materials | Body: Advanced High Temperature Substrate Terminations: 100% Tin over Nickel over Copper Element Cover Coat: Conformal Coating | |
|---|---|--|
| Operating Temperature | – 55°C to 90°C. Consult temperature re-rating curve chart. | |
| Thermal Shock | Withstands 5 cycles of –55°C to 125°C | |
| Humidity | MIL-STD-202, Method 103, Condition D | |
| Vibration | MIL-STD-202, Method 201 | |
| Insulation Resistance (After Opening) | Greater than 10,000 ohms | |
| Resistance to Soldering Heat | MIL-STD-202, Method 210, Condition D | |

Part Marking System

| Amp Code | Marking Code |
|-------------|-----------------|
| .125 | В |
| .200 | С |
| .250 | D |
| .375 | E |
| .500 | F |
| .750 | G |
| 001. | Н |
| 1.25 | J |
| 01.5 | K |
| 1.75 | L |
| 002. | N |
| 02.5 | 0 |
| 003. | Р |
| 004. | S |
| 005. | Т |



Part Numbering System



Example

0.125 amp product is 0466.125NRHF (2 amp product shown

Halogen-free

Packaging

| Packaging Option | Packaging Specification | Quantity | Quantity & Packaging Code |
|-------------------|------------------------------------|----------|------------------------------|
| 8mm Tape and Reel | EIA-481 Rev. D (IEC 60286, part 3) | 5000 | NR |

Mouser Electronics

Authorized Distributor

Click to View Pricing, Inventory, Delivery & Lifecycle Information:

Littelfuse:

0466003.NR 0466.750NR 0466001.NR 0466.125NR 0466.500NR 0466.250NR 046602.5NR 0466.200NR 0466.375NR 0466002.NR 0466005.NR 04661.25NR 046601.5NR 0466004.NR 0466.375NRHF 046601.5NRHF 0466002.NRHF 046602.5WR 0466.125WR 04661.25NRHF 0466001.NRHF 0466001.NRHF 0466003.NRHF 0466.125NRHF 0466.250NRHF 0466.750NRHF 0466.500NRHF 0466.200NRHF 0466004.NRHF 0466003.NRHF 0466005.NRHF 04661.75NRHF