ne<mark>x</mark>peria

Important notice

Dear Customer,

On 7 February 2017 the former NXP Standard Product business became a new company with the tradename **Nexperia**. Nexperia is an industry leading supplier of Discrete, Logic and PowerMOS semiconductors with its focus on the automotive, industrial, computing, consumer and wearable application markets

In data sheets and application notes which still contain NXP or Philips Semiconductors references, use the references to Nexperia, as shown below.

Instead of <u>http://www.nxp.com</u>, <u>http://www.philips.com/</u> or <u>http://www.semiconductors.philips.com/</u>, use <u>http://www.nexperia.com</u>

Instead of sales.addresses@www.nxp.com or sales.addresses@www.semiconductors.philips.com, use **salesaddresses@nexperia.com** (email)

Replace the copyright notice at the bottom of each page or elsewhere in the document, depending on the version, as shown below:

- © NXP N.V. (year). All rights reserved or © Koninklijke Philips Electronics N.V. (year). All rights reserved

Should be replaced with:

- © Nexperia B.V. (year). All rights reserved.

If you have any questions related to the data sheet, please contact our nearest sales office via e-mail or telephone (details via **salesaddresses@nexperia.com**). Thank you for your cooperation and understanding,

Kind regards,

Team Nexperia



BAT74 Schottky barrier double diode Rev. 03 – 19 April 2010

Product data sheet

1. Product profile

1.1 General description

Planar Schottky barrier double diode with an integrated guard ring for stress protection. Two electrically isolated Schottky barrier diodes, encapsulated in a small SOT143B Surface-Mounted Device (SMD) plastic package.

1.2 Features and benefits

- Low forward voltage
- Guard-ring protected
- Small SMD plastic package

1.3 Applications

- Ultra high-speed switching
- Voltage clamping
- Protection circuits
- Blocking diodes

1.4 Quick reference data

Table 1.Quick reference data

Symbol	Parameter	Conditions	Min	Тур	Max	Unit
Per diode						
I _F	forward current		-	-	200	mA
V _R	reverse voltage		-	-	30	V
V _F	forward voltage	I _F = 100 mA	-	-	800	mV

2. Pinning information

Description	Simplified outline	Graphic symbol
cathode (diode 1)		
cathode (diode 2)		
anode (diode 2)		
anode (diode 1)		
	cathode (diode 1) cathode (diode 2) anode (diode 2)	cathode (diode 1) cathode (diode 2) anode (diode 2) anode (diode 1)



3. Ordering information

Table 3. Ordering information				
Type number	Package			
	Name	Description	Version	
BAT74	-	plastic surface-mounted package; 4 leads	SOT143B	

4. Marking

Table 4.Marking codes

Type number	Marking code ^[1]
BAT74	*L4

- [1] * = -: made in Hong Kong
 - * = p: made in Hong Kong
 - * = t: made in Malaysia
 - * = W: made in China

5. Limiting values

Table 5.Limiting values

In accordance with the Absolute Maximum Rating System (IEC 60134).

Symbol	Parameter	Conditions	Min	Max	Unit
Per diode	9				
V _R	reverse voltage		-	30	V
l _F	forward current		-	200	mA
I _{FRM}	repetitive peak forward current	$t_p \le 1$ s; $\delta \le 0.5$	-	300	mA
I _{FSM}	non-repetitive peak forward current	t _p < 10 ms	-	600	mA
P _{tot}	total power dissipation	$T_{amb} \leq 25 \ ^{\circ}C$	-	230	mW
Tj	junction temperature		-	125	°C
T _{amb}	ambient temperature		-65	+125	°C
T _{stg}	storage temperature		-65	+150	°C
Double d	iode operation				
V _R	reverse voltage		-	30	V
			[1] -	60	V
l _F	forward current		[2] _	110	mA
I _{FRM}	repetitive peak forward current	$t_p \le 1$ s; $\delta \le 0.5$	-	200	mA

[1] Series connection.

[2] If both diodes are in forward operation at the same moment, total device current is max. 110 mA. If one diode is in reverse operation and the other is in forward operation at the same moment, total device current is max. 200 mA.

6. Thermal characteristics

Table 6.	Thermal characteristics					
Symbol	Parameter	Conditions	Min	Тур	Max	Unit
R _{th(j-a)}	thermal resistance from junction to ambient	in free air	<u>[1]</u> _	-	500	K/W

[1] Refer to SOT143B standard mounting conditions.

7. Characteristics

Table 7.Characteristics

$T_{amb} = 25$	°C unless	otherwise	specified.

Symbol	Parameter	Conditions	Min	тур	Max	Unit
Per diode						
V _F	forward voltage	I _F = 0.1 mA	-	-	240	mV
		I _F = 1 mA	<u>[1]</u> _	-	320	mV
		I _F = 10 mA	-	-	400	mV
		I _F = 30 mA	-	-	500	mV
		I _F = 100 mA	-	-	800	mV
I _R	reverse current	V _R = 25 V	[2] _	-	2	μA
C _d	diode capacitance	V _R = 1 V; f = 1 MHz	-	-	10	pF
t _{rr}	reverse recovery time		<u>[3]</u> _	-	5	ns

[1] Temperature coefficient of forward voltage -0.6 %/K.

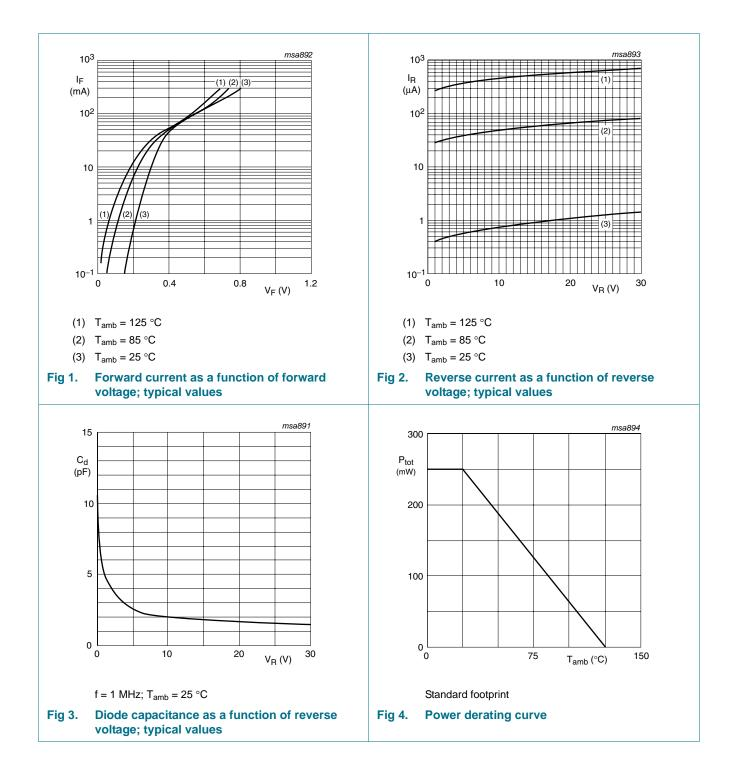
[2] Pulse test: $t_p = 300 \ \mu s; \ \delta = 0.02$.

[3] When switched from I_F = 10 mA to I_R = 10 mA; R_L = 100 Ω ; measured at I_R = 1 mA.

NXP Semiconductors

Schottky barrier double diode

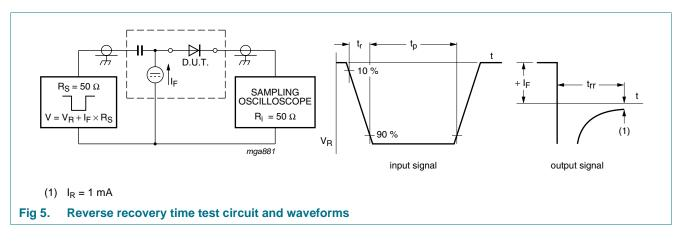
BAT74



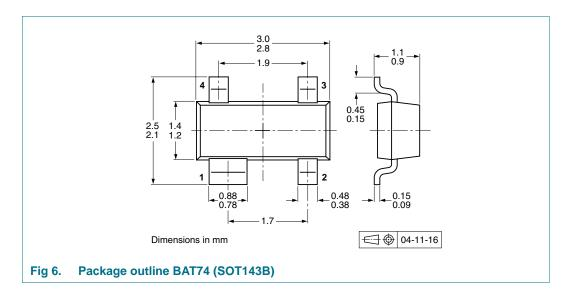
Schottky barrier double diode

BAT74

8. Test information



9. Package outline



10. Packing information

Table 8. Packing methods

The indicated -xxx are the last three digits of the 12NC ordering code.[1]

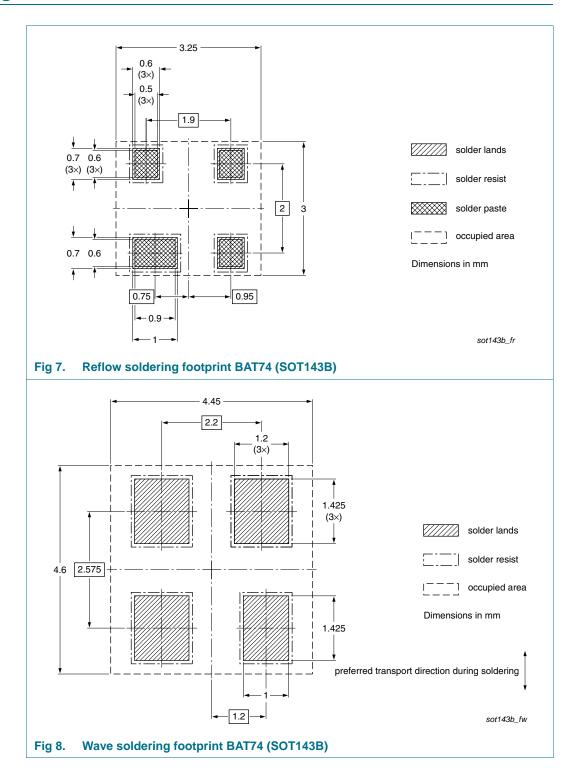
Type number	Package	Description	Packing	g quantity
			3000	10000
BAT74	SOT143B	4 mm pitch, 8 mm tape and reel	-215	-235

[1] For further information and the availability of packing methods, see Section 14.

Schottky barrier double diode

BAT74

11. Soldering



12. Revision history

Document ID	Release date	Data sheet status	Change notice	Supersedes			
BAT74_3	20100419	Product data sheet	-	BAT74_2			
Modifications:		of this data sheet has been NXP Semiconductors.	redesigned to comply	with the new identity			
	 Legal texts h 	 Legal texts have been adapted to the new company name where appropriate. 					
	 Section 1.1 "General description": amended 						
	<u>Table 1 "Quick reference data</u> ": added						
	 <u>Section 4 "Marking</u>": updated 						
	Section 8 "Test information": added						
	• Figure 5: enhanced						
	 Figure 6: superseded by minimized package outline drawing 						
	 Section 10 "Packing information": added 						
	 <u>Section 11 "Soldering"</u>: added 						
	 Section 13 "I 	Legal information": updated	k				
BAT74_2	20010905	Product specification	-	BAT74_1			
BAT74 1	19960319	Product specification	-	-			

13. Legal information

13.1 Data sheet status

Document status[1][2]	Product status ^[3]	Definition
Objective [short] data sheet	Development	This document contains data from the objective specification for product development.
Preliminary [short] data sheet	Qualification	This document contains data from the preliminary specification.
Product [short] data sheet	Production	This document contains the product specification.

[1] Please consult the most recently issued document before initiating or completing a design.

[2] The term 'short data sheet' is explained in section "Definitions".

[3] The product status of device(s) described in this document may have changed since this document was published and may differ in case of multiple devices. The latest product status information is available on the Internet at URL http://www.nxp.com.

13.2 Definitions

Draft — The document is a draft version only. The content is still under internal review and subject to formal approval, which may result in modifications or additions. NXP Semiconductors does not give any representations or warranties as to the accuracy or completeness of information included herein and shall have no liability for the consequences of use of such information.

Short data sheet — A short data sheet is an extract from a full data sheet with the same product type number(s) and title. A short data sheet is intended for quick reference only and should not be relied upon to contain detailed and full information. For detailed and full information see the relevant full data sheet, which is available on request via the local NXP Semiconductors sales office. In case of any inconsistency or conflict with the short data sheet, the full data sheet shall prevail.

Product specification — The information and data provided in a Product data sheet shall define the specification of the product as agreed between NXP Semiconductors and its customer, unless NXP Semiconductors and customer have explicitly agreed otherwise in writing. In no event however, shall an agreement be valid in which the NXP Semiconductors product is deemed to offer functions and qualities beyond those described in the Product data sheet.

13.3 Disclaimers

Limited warranty and liability — Information in this document is believed to be accurate and reliable. However, NXP Semiconductors does not give any representations or warranties, expressed or implied, as to the accuracy or completeness of such information and shall have no liability for the consequences of use of such information.

In no event shall NXP Semiconductors be liable for any indirect, incidental, punitive, special or consequential damages (including - without limitation - lost profits, lost savings, business interruption, costs related to the removal or replacement of any products or rework charges) whether or not such damages are based on tort (including negligence), warranty, breach of contract or any other legal theory.

Notwithstanding any damages that customer might incur for any reason whatsoever, NXP Semiconductors' aggregate and cumulative liability towards customer for the products described herein shall be limited in accordance with the *Terms and conditions of commercial sale* of NXP Semiconductors.

Right to make changes — NXP Semiconductors reserves the right to make changes to information published in this document, including without limitation specifications and product descriptions, at any time and without notice. This document supersedes and replaces all information supplied prior to the publication hereof.

Suitability for use — NXP Semiconductors products are not designed, authorized or warranted to be suitable for use in life support, life-critical or safety-critical systems or equipment, nor in applications where failure or malfunction of an NXP Semiconductors product can reasonably be expected to result in personal injury, death or severe property or environmental damage. NXP Semiconductors accepts no liability for inclusion and/or use of NXP Semiconductors products in such equipment or applications and therefore such inclusion and/or use is at the customer's own risk.

Applications — Applications that are described herein for any of these products are for illustrative purposes only. NXP Semiconductors makes no representation or warranty that such applications will be suitable for the specified use without further testing or modification.

Customers are responsible for the design and operation of their applications and products using NXP Semiconductors products, and NXP Semiconductors accepts no liability for any assistance with applications or customer product design. It is customer's sole responsibility to determine whether the NXP Semiconductors product is suitable and fit for the customer's applications and products planned, as well as for the planned application and use of customer's third party customer(s). Customers should provide appropriate design and operating safeguards to minimize the risks associated with their applications and products.

NXP Semiconductors does not accept any liability related to any default, damage, costs or problem which is based on any weakness or default in the customer's applications or products, or the application or use by customer's third party customer(s). Customer is responsible for doing all necessary testing for the customer's applications and products using NXP Semiconductors products in order to avoid a default of the applications and the products or of the application or use by customer's third party customer(s). NXP does not accept any liability in this respect.

Limiting values — Stress above one or more limiting values (as defined in the Absolute Maximum Ratings System of IEC 60134) will cause permanent damage to the device. Limiting values are stress ratings only and (proper) operation of the device at these or any other conditions above those given in the Recommended operating conditions section (if present) or the Characteristics sections of this document is not warranted. Constant or repeated exposure to limiting values will permanently and irreversibly affect the quality and reliability of the device.

Terms and conditions of commercial sale — NXP Semiconductors products are sold subject to the general terms and conditions of commercial sale, as published at http://www.nxp.com/profile/terms, unless otherwise agreed in a valid written individual agreement. In case an individual agreement is concluded only the terms and conditions of the respective agreement shall apply. NXP Semiconductors hereby expressly objects to applying the customer's general terms and conditions with regard to the purchase of NXP Semiconductors products by customer.

No offer to sell or license — Nothing in this document may be interpreted or construed as an offer to sell products that is open for acceptance or the grant, conveyance or implication of any license under any copyrights, patents or other industrial or intellectual property rights.

Export control — This document as well as the item(s) described herein may be subject to export control regulations. Export might require a prior authorization from national authorities.

BAT74 3

8 of 10

Schottky barrier double diode

Notice: All referenced brands, product names, service names and trademarks

13.4 Trademarks

are the property of their respective owners.

Quick reference data — The Quick reference data is an extract of the product data given in the Limiting values and Characteristics sections of this document, and as such is not complete, exhaustive or legally binding.

14. Contact information

For more information, please visit: http://www.nxp.com

For sales office addresses, please send an email to: salesaddresses@nxp.com

9 of 10

15. Contents

1	Product profile 1
1.1	General description 1
1.2	Features and benefits
1.3	Applications 1
1.4	Quick reference data 1
2	Pinning information 1
3	Ordering information 2
4	Marking 2
5	Limiting values 2
6	Thermal characteristics 3
7	Characteristics 3
8	Test information 5
9	Package outline 5
10	Packing information 5
11	Soldering 6
12	Revision history7
13	Legal information 8
13.1	Data sheet status 8
13.2	Definitions
13.3	Disclaimers 8
13.4	Trademarks 9
14	Contact information 9
15	Contents 10

Please be aware that important notices concerning this document and the product(s) described herein, have been included in section 'Legal information'.

© NXP B.V. 2010.

All rights reserved.

For more information, please visit: http://www.nxp.com For sales office addresses, please send an email to: salesaddresses@nxp.com

Date of release: 19 April 2010 Document identifier: BAT74_3

Mouser Electronics

Authorized Distributor

Click to View Pricing, Inventory, Delivery & Lifecycle Information:

 Nexperia:

 BAT74,235
 BAT74,215